



CARTESIAN ® COLLECTION





CARTESIAN® VANITIES

Understated luxury meets state-of-the-art storage with our collection of exceptionally versatile vanities designed to meet the unique demands of your space. Floating or freestanding, curated or customized, the Cartesian Collection from Robern offers nearly limitless options to elevate the functionality of any space — without compromising on style.

TABLE OF CONTENTS

THE INSPIRATION

page 2

MODULAR VANITIES

page 4

CURATED VANITIES

page 14

FREESTANDING VANITIES


page 18

THE INSPIRATION BEHIND CARTESIAN

In the 17th century, René Descartes revolutionized mathematics by introducing an infinite coordinate system to define three-dimensional space. Inspired by this system, the Cartesian Collection from Robern transformed the modern vanity market by providing a configurable storage solution that expands the possibilities for every dimension of your design.







BUILD YOUR OWN

Explore your options with the world's most accommodating vanity. Create a modern nightstand, add seamless storage in a dressing area, or bring high-tech functionality into your bathroom. Wherever storage is needed, Cartesian modular vanities provide the building blocks to create a flexible solution that fits flawlessly into any space.

Personalize your Cartesian vanity with functional features designed to make the everyday routine feel effortless, from organizational accessories to in-drawer outlets and built-in night lighting. The modern floating design maximizes spaces and allows for easy cleaning underneath.



CHOOSE YOUR OVERALL WIDTH, HEIGHT, AND DEPTH

Select the overall **width** of your vanity using multiples of 12", 24", 30", and 36" (Cartesian drawer width options (**) to create the overall length that you would like. This defines the number of columns and width of each column that you can build upon.

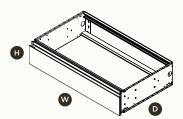
Select the **height** for each drawer column based on multiples of 7-½" and 15" (Cartesian drawer height options **H**). Columns may be varying heights, but all columns within a design must be the same depth and must connect to the countertop. Every drawer within a single column must be the same width and depth. The ideal height for your countertop is 34-½" off the ground.

7-1/2" drawer type options

- Tip Out Drawer
- · Plumbing Drawer
- Full Drawer
- False Front

15" drawer type options

- Plumbing Drawer
- Full Drawer





Note: When using an undercounter sink, the first 15" requires plumbing clearance. Ganging kits are required to combine more than one column of drawers. Side kits are available up to 30".

Select the desired **depth** of your entire vanity solution by choosing either 18" (for a 19" depth vanity top) or 21" (for a 22" depth vanity top).

NOTE: All columns must be the same depth.



In this example, the overall width of the vanity is 96" using 12" and 24" wide drawers. The overall column height is 15" using 7-½" high drawers. And the depth of the vanity is 21".

2 CHOOSE YOUR DRAWER TYPE

Select the drawer type that best accommodates your available space, plumbing considerations, and storage needs. A tip out drawer provides hidden storage for smaller items; a plumbing drawer allows clearance for a drain; a full drawer provides optimal storage for all your essentials; and false fronts maintain the vanity design when a sink does not permit space for drawers.

Tip Out Drawer



Plumbing Drawer



Full Drawer



False Fronts



3 CHOOSE YOUR GLASS COLOR

Create a visually stunning vanity that's durable enough to stand the test of time. From classic finishes to statement-making matte, satin, and reeded options, Cartesian vanities are available in a wide array of glass finishes to perfectly complement your design.

GLASS ESSENTIAL PALETTE



GLASS CLASSIC PALETTE



GLASS INSPIRE PALETTE



robern.com/cartesian

4 CHOOSE YOUR SIDE KITS

Available individually or as pairs, side kits are sold separately to cover any exposed sides for a visually seamless aesthetic. Side kit height options are 7-½", 15", 22-½" and 30". Side kit depth must match depth selected for your overall vanity solution. Side kits cannot be stacked on top of one another.



5 CHOOSE YOUR UPGRADE OPTION

Put the finishing touches on your Cartesian modular vanity with optional upgrades that enhance functionality, including in-drawer electrical outlets, hot tool storage, and an LED night light for easy wayfinding in the dark.





6 CHOOSE YOUR ACCESSORIES



Full Drawer Insert

Double the amount of available storage to your vanity drawers by including a full drawer insert for your design.

VADRAWER12X

For 12" W × 15" H Vanity Drawers $10^{-3/16''} \times 3^{-3/4''} \times 15^{-3/8''}$

VADRAWER24X

For 24" W × 15" H Vanity Drawers $22^{-3/16''} \times 3^{-3/4''} \times 15^{-3/8''}$

VADRAWER30X

For 30" W × 15" H Vanity Drawers $28-\frac{3}{16}$ " × $3-\frac{3}{4}$ " × $15-\frac{3}{8}$ "

VADRAWER36X

For 36" W × 15" H Vanity Drawers $34-\frac{3}{16}$ " × $3-\frac{3}{4}$ " × $15-\frac{3}{8}$ "



Plumbing Drawer Insert

Add extra storage under a sink with a plumbing drawer insert designed to accommodate your construction needs.

VADRAWER24P

For 24" W × 15" H Vanity Drawers 22-³/₁₆" × 3-³/₄" × 15-³/₈"

For 30" W × 15" H Vanity Drawers $28-\frac{3}{16}$ " × $3-\frac{3}{4}$ " × $15-\frac{3}{8}$ "

VADRAWER36P

For 36" W × 15" H Vanity Drawers $34-\frac{3}{16}'' \times 3-\frac{3}{4}'' \times 15-\frac{3}{8}''$



Leg Accessory

Configure your own Freestanding Vanity by pairing our Leg Accessory with any 24" W × 22-½" H × 21" D, 30" W × 22-½" H × 21" D or 36" W × 22-½" H × 21" D Cartesian_® Vanity combination in any color.

VALEG24H3D21T84 For 24" W Cartesian Vanities

VALEG30H3D21T84 For 30" W Cartesian Vanities

VALEG36H3D21T84 For 36" W Cartesian Vanities

robern



Selectable 2700K/4000K Night Light

Add-on night light comes with both soft white (2700K) and bright white (4000K) options to be selected at time of installation.

SLEDS12 For 12" W Vanity Drawers

SLEDS24 For 24" W Vanity Drawers

SLEDS30 For 30" W Vanity Drawers

SLEDS36 For 36" W Vanity Drawers



Electric Accessory

The 120VAC 20A, GFCI-protected outlet safely and conveniently charges your essentials.

VAELECTRIC18 For 15" H \times 18" D Vanity Drawers 5- $\frac{1}{2}$ " W \times 5" H \times 3- $\frac{1}{2}$ " D

VAELECTRIC21 For 15" H \times 21" D Vanity Drawers 5- $\frac{1}{2}$ " W \times 5" H \times 3- $\frac{1}{2}$ " D



Hair Styling Organizer

This stylish and functional accessory provides worryfree storage for hair dryers, curling irons, and other heated styling tools. Glass construction dissipates heat to protect drawers or countertops from damage.

VAHAIRORG

For all 15" H Vanities except 24" W Plumbing Drawer 8- $\frac{1}{2}$ " W × 4- $\frac{1}{2}$ " H × 6- $\frac{1}{2}$ " D



Glass Bins

Organize cotton balls, swabs, hair accessories, and bath necessities in 100% recyclable and reusable glass bins.

GLASSBIN3.25 Small: $3-\frac{1}{4}$ " W × $3-\frac{1}{4}$ " H × $2-\frac{1}{8}$ " D

GLASSBIN5.25 Medium: 3-1/4" W × 5-1/4" H × 2-1/8" D

GLASSBIN6.38 Divided Storage: 4-7/8" W × 6-3/8" H × 2-1/8" D

GLASSBIN8.5 Large: 3-1/4" W × 8-1/2" H × 2-1/8" D



7 CHOOSE YOUR VANITY TOP

Complete your design by selecting from a curated collection of stone and glass vanity tops, offered in a full range of colors and precut sizes for a precise fit with your Robern vanity or sink.

ENGINEERED STONE VANITY TOPS





Quartz Extreme (93) White (92)



Lyra (94)



Stone Gray (91)



Lava Black (90)

GLASS VANITY TOPS



White (21)



22

INCH DEPTH VANITY TOPS (FOR 21 INCH DEPTH VANITIES)

19

INCH DEPTH VANITY TOPS

inches in width

inches in width



DRY-TOP VANITY

Engineered Stone 13" 25" 31" 37" 43" 49" 61" 73" 13" 25" 31" 37" 43" 49" 61" 73"



ONE CENTER-SINK VANITY

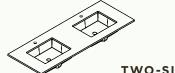
Glass **25**" **31**" **25**" **31**" **37**"

Engineered Stone **25" 31" 37" 43" 49" 61"**



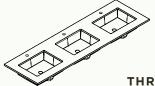
ONE OFFSET-SINK VANITY (LEFT OR RIGHT)

Engineered Stone 37" 43" 49"



TWO-SINK VANITY

Engineered Stone 49" 61" 73"



THREE-SINK VANITY

Engineered Stone 73"

Faucet Hole Drilling









Curated Vanities

PRECONFIGURED

Streamline your design decisions with our simplified selection of vanity options. Our curated designs expertly pair glass finishes with engineered stone tops to create a refined aesthetic solution, with every piece designed to ensure a flawless fit.

Select your ideal size, drawer layout, and color combination from the thoughtfully preconfigured options, then add optional accessories — such as in-drawer electric, hot tool storage, glass bins, and night lighting — to elevate your design.



Curated Vanities

1 CHOOSE YOUR SIZE AND DRAWER CONFIGURATION



2 CHOOSE YOUR CURATED COLOR COMBINATION



- A Vanity glass in White
- B Engineered stone vanity top in Stone Gray





- A Vanity glass in Tinted Gray Mirror
- B Engineered stone vanity top in Lyra





- A Vanity glass in Matte Gray
- B Engineered stone vanity top in Quartz White

robern

3 CHOOSE YOUR UPGRADE OPTION



Put the finishing touches on your Curated Cartesian vanity with optional upgrades that enhance functionality, including in-drawer electrical outlets, hot tool storage, and an LED night light for easy wayfinding in the dark.

4 CHOOSE YOUR ACCESSORIES



Electric Accessory

The 120VAC 20A, GFCI-protected outlet safely and conveniently charges your essentials.

VAELECTRIC21 For 15" H \times 21" D Vanity Drawers 5- $\frac{1}{2}$ " W \times 5" H \times 3- $\frac{1}{2}$ " D





Hair Styling Organizer

This stylish and functional accessory provides worryfree storage for hair dryers, curling irons, and other heated styling tools. Glass construction dissipates heat to protect drawers or countertops from damage.

VAHAIRORG

For all 15" H Vanities except 24" W Plumbing Drawer 8- $\frac{1}{2}$ " W × 4- $\frac{1}{2}$ " H × 6- $\frac{1}{2}$ " D

Glass Bins

Organize cotton balls, swabs, hair accessories, and bath necessities in 100% recyclable and reusable glass bins.

GLASSBIN3.25 Small: $3-\frac{1}{4}$ " W × $3-\frac{1}{4}$ " H × $2-\frac{1}{8}$ " D

GLASSBIN5.25 Medium: 3-1/4" W × 5-1/4" H × 2-1/8" D

GLASSBIN6.38 Divided Storage: 4-%" W × 6-%" H × 2-%" D

GLASSBIN8.5 Large: 3-1/4" W × 8-1/2" H × 2-1/8" D





Freestanding Vanities

PRECONFIGURED

Combining classic elegance with easy installation, the Cartesian Freestanding Vanity is available in three sizes and five expertly curated color combinations that pair perfectly with the Polished Stainless Steel finish of the tapered legs.

The understated design adds traditional styling to the modern functionality of the Cartesian vanity. The back legs are designed to accommodate baseboard molding up to ³/₄" depth.



Freestanding Vanities

1 CHOOSE YOUR WIDTH



2 CHOOSE YOUR CURATED COLOR COMBINATION



- A Vanity glass in White
- **B** Polished Stainless Steel leg finish



- В
- A Vanity glass in Tinted Gray Mirror
- **B** Polished Stainless Steel leg finish





- A Vanity glass in Matte Gray
- **B** Polished Stainless Steel leg finish



- A Vanity glass in Matte White
- **B** Polished Stainless Steel leg finish



- A Vanity glass in Reeded White
- **B** Polished Stainless Steel leg finish

CHOOSE YOUR UPGRADE OPTION



Put the finishing touches on your Freestanding Cartesian vanity with optional upgrades that enhance functionality, including in-drawer electrical outlets, hot tool storage, and an LED night light for easy wayfinding in the dark.

4 CHOOSE YOUR ACCESSORIES



Electric Accessory

The 120VAC 20A, GFCI-protected outlet safely and conveniently charges your essentials.

VAELECTRIC21 For 15" H \times 21" D Vanity Drawers 5- $\frac{1}{2}$ " W \times 5" H \times 3- $\frac{1}{2}$ " D





Hair Styling Organizer

This stylish and functional accessory provides worryfree storage for hair dryers, curling irons, and other heated styling tools. Glass construction dissipates heat to protect drawers or countertops from damage.

VAHAIRORG

For all 15" H Vanities except 24" W Plumbing Drawer 8- $\frac{1}{2}$ " W × 4- $\frac{1}{2}$ " H × 6- $\frac{1}{2}$ " D

Glass Bins

Organize cotton balls, swabs, hair accessories, and bath necessities in 100% recyclable and reusable glass bins.

GLASSBIN3.25 Small: 3-1/4" W × 3-1/4" H × 2-1/8" D

GLASSBIN5.25 Medium: 3-1/4" W × 5-1/4" H × 2-1/8" D

GLASSBIN6.38 Divided Storage: 4-%" W × 6-%" H × 2-%" D

GLASSBIN8.5 Large: 3-1/4" W × 8-1/2" H × 2-1/8" D



Freestanding Vanities

CHOOSE YOUR VANITY TOP

Complete your design by selecting from a curated collection of stone and glass vanity tops, offered in a full range of colors and precut sizes for a precise fit with your Robern vanity or sink.

ENGINEERED STONE VANITY TOPS



White Zeus



Quartz Extreme (93) White (92)



Lyra (94)



Stone Gray (91)



Lava Black (90)

GLASS VANITY TOPS



White (21)

22 INCH DEPTH VANITY TOPS (FOR 21 INCH DEPTH VANITIES)

inches in width



DRY-TOP VANITY

Engineered Stone

25" 31" 37"



ONE CENTER-SINK VANITY

Glass	25"	31"	
Engineered Stone	25"	31"	37"

FAUCET HOLE DRILLING



Single-Hole



3-Hole (8" Widespread)





Model Number Key

MODULAR VANITIES



^{*}Tip Out Drawer and False Fronts only available in 7-1/2" height; vanity top sold separately





robern

Model Number Key

CURATED VANITIES









Model Number Key

FREESTANDING VANITIES

				$\neg \vdash$		
VM 24H3	D21	A	1	1	S	
24H3 = 24" W × 22-1/2" H						
30H3 = 30" W × 22-1/2" H						
36H3 = 36" W × 22-½" H						
D21 = 21"						
A = H1 False Front, H2 Plumbing Drawer	,					
H3 Side Kit Pair, Polished Stainless Steel	l Leg					
Essentials Palette						
11 = Tinted Gray Mirror						
21 = White						
Classic Palette						
26 = Matte White						
27 = Matte Gray						
60 = Reeded White						
N = Base Unit (No Night Light)						
S = Selectable Night Light (2700/4000	Kelvin)					
	24H3 = 24" W × 22-½" H 30H3 = 30" W × 22-½" H 36H3 = 36" W × 22-½" H D21 = 21" A = H1 False Front, H2 Plumbing Drawer H3 Side Kit Pair, Polished Stainless Stee Essentials Palette 11 = Tinted Gray Mirror 21 = White Classic Palette 26 = Matte White 27 = Matte Gray 60 = Reeded White N = Base Unit (No Night Light)	24H3 = 24"W × 22-½"H 30H3 = 30"W × 22-½"H 36H3 = 36"W × 22-½"H D21 = 21" A = H1 False Front, H2 Plumbing Drawer, H3 Side Kit Pair, Polished Stainless Steel Leg Essentials Palette 11 = Tinted Gray Mirror 21 = White Classic Palette 26 = Matte White 27 = Matte Gray 60 = Reeded White	24H3 = 24"W × 22-½"H 30H3 = 30"W × 22-½"H 36H3 = 36"W × 22-½"H D21 = 21" A = H1 False Front, H2 Plumbing Drawer, H3 Side Kit Pair, Polished Stainless Steel Leg Essentials Palette 11 = Tinted Gray Mirror 21 = White Classic Palette 26 = Matte White 27 = Matte Gray 60 = Reeded White N = Base Unit (No Night Light)	24H3 = 24"W × 22-½"H 30H3 = 30"W × 22-½"H 36H3 = 36"W × 22-½"H D21 = 21" A = H1 False Front, H2 Plumbing Drawer, H3 Side Kit Pair, Polished Stainless Steel Leg Essentials Palette 11 = Tinted Gray Mirror 21 = White Classic Palette 26 = Matte White 27 = Matte Gray 60 = Reeded White N = Base Unit (No Night Light)	24H3 = 24"W × 22-½"H 30H3 = 30"W × 22-½"H 36H3 = 36"W × 22-½"H D21 = 21" A = H1 False Front, H2 Plumbing Drawer, H3 Side Kit Pair, Polished Stainless Steel Leg Essentials Palette 11 = Tinted Gray Mirror 21 = White Classic Palette 26 = Matte White 27 = Matte Gray 60 = Reeded White N = Base Unit (No Night Light)	







Scan here to learn more



robern.com contactus@robern.com

800-877-2376







